# Provincial Dictation and Transcription Services

# Saskatchewan Dictation Manual

Version 6.0

**April 2019** 













# **Table of Contents**

List of Facilities by Community with Site Codes	3
Dictation Instructions	4
Saskatchewan Recommended Dictation Practices	5
Samples of Work Types Work Type 1 – History and Physical	
Work Type 2 – Consult	7
Work Type 3 – Diagnostic Report	8
Work Type 4 – Operative/Procedure Report	9
Work Type 5 – Inpatient Progress Note	10
Work Type 6 – Discharge Summary	11
Work Type 7 – Outpatient Report	12
Work Type 8 – Letter	13
Work Type 30 – Mental Health Assessment	14
Work Type 31 – Mental Health Progress Note	15
Work Type 99 – Advance Care Plan	16
Dictation FAQs	17
Institute for Safe Medication Practices (ISMP)'s  List of Error-Prone Abbreviations, Symbols, and Dose Designations	19
Version Update Chart	23

### Please note:

Work types 1 - 8, 30, 31, and 99 are provincial standards; all others are only available when the applicable site code has been selected. Samples are not provided for those templates.







# **List of Facilities by Community with Site Codes**

Arcola Health3	Outlook & District Health Centre	32
Assiniboia Union Hospital <b>88</b>	Porcupine Plain – Porcupine Carragana Hospital	74
Battlefords Mental Health16	Prince Albert – Victoria Hospital	65
Biggar & District Health Centre35	Prince Albert – Victoria Hospital Mental Health	66
Broadview Union Hospital116	Radville Marian Health Centre	4
Canora Hospital120	Redvers Health Centre	9
Davidson Health Centre34	Regina – Addictions Services (AS)	108
Esterhazy – St. Anthony's Hospital <b>122</b>	Regina – Child and Youth Services (CYS)	104
Estevan – St. Joseph's Hospital <b>2</b>	Regina – Mental Health Clinic (MHC)	105
Estevan Mental Health <b>7</b>	Regina – Pasqua Hospital (PH)	101
Fort Qu'Appelle – All Nations Healing Hospital118	Regina – Regina Ctr Crossing (Family Med Unit [FMU])	<b>10</b> 6
Gravelbourg – St. Joseph's Hospital/Foyer D'Youville 87	Regina – Regina General Hospital (RGH)	102
Herbert And District Integrated Health Facility41	Regina – RGH – Infectious Disease Clinic (IDC)	102
Hudson Bay Health Care Facility <b>70</b>	Regina – RGH – Medical Services	102
Humboldt District Health Complex55	Regina – Wascana Rehabilitation Centre (WRC)	103
Île à la Crosse – St. Joseph's Health Centre <b>91</b>	Regina – WRC – Functional Rehab Program (FRP)	103
Indian Head Union Hospital114	Regina – WRC – Orthotics and Prosthetics	103
Kamsack Hospital121	Rosetown & District Health Centre	31
Kelvington & Area Hospital <b>71</b>	Rosthern Hospital	57
Kerrobert Integrated Health Centre33	Saskatoon – Parkridge Centre	53
Kindersley & District Health Centre <b>30</b>	Saskatoon – Jim Pattison Children's Hospital	51
Kipling Integrated Health Centre8	Saskatoon – Royal University Hospital	51
La Loche Health Centre90	Saskatoon – Saskatoon City Hospital (SCH)	50
Lanigan Hospital <b>56</b>	Saskatoon – SCH – Prairieview Surgical Centre	50
Leader Hospital42	Saskatoon – St. Paul's Hospital	52
Lloydminster Hospital11	Shaunavon Hospital And Care Centre	44
Maidstone Health Complex19	Shellbrook – Parkland Integrated Health Centre	67
Maple Creek – Southwest Integrated Healthcare43	Swift Current – Community Health Services	46
Meadow Lake Hospital18	Swift Current – Cypress Regional Hospital	45
Melfort – Parkland Place <b>79</b>	Tisdale Hospital	75
Melfort Hospital <b>72</b>	Tisdale Mental Health & Addictions Services	78
Melfort Mental Health & Addictions Services76	Turtleford Riverside Health	20
Melville – St. Peter's Hospital123	Unity & District Health Centre	36
Moose Jaw – Dr. F.H. Wigmore Hospital85	Wadena Hospital	58
Moose Jaw – Dr. F.H. Wigmore Mental Health86	Watrous District Health Complex	59
Moose Jaw – Providence Place89	Weyburn General Hospital	1
Moosomin – South East Integrated Care Centre 117	Weyburn Mental Health	6
Nipawin Hospital <b>73</b>	Wolseley Memorial Integrated Care Centre	115
Nipawin Mental Health & Addictions Services	Wynyard Integrated Hospital	60
North Battleford – Battlefords Union Hospital13	Yorkton Mental Health Centre	125
North Battleford – Primary Care Battlefords 17	Yorkton Regional Health Centre	124







## **Dictation Instructions**

- 1. Dial 1-844-666-3250 or -
  - Regina speed dial number **4700** (within Regina city facilities)
  - Saskatoon speed dial number 7745 (within Saskatoon city facilities)
- 2. Follow the three prompts: **User ID Number**, **Site Location Number** (where patient received care see chart on page 3), repeat **User ID Number** (for security).

Note: Residents and Clerks must log into the dictation system with their own unique User ID Number

3. Enter the Work Type Number, followed by the # key

### Provincial Standard work types

1 - History and Physical5 - Inpatient Progress Note30 - Mental Health Assessment2 - Consult6 - Discharge Summary31 - Mental Health Progress Note

3 – Diagnostic Report 7 – Outpatient Report 99 – Advance Care Plan

4 – Operative / Procedure Report 8 – Letter

Ancillary or Location Specific work types (available only when site code selected – see chart on page 3)

10 – Orthotics (WRC)
22 – FRP SGI Assessment (WRC)
92 – Urgent Letter (FMU)
16 – IDC – Outpatient (RGH)
23 – FRP Hand (WRC)
93 – Confidential Letter (FMU)
17 – IDC – Outreach (RGH)
26 – Vascular Lab (Saskatoon)
96 – Sexual Assault Report (PH & RGH)
18 – IDC – Letter (RGH)
55 – Young Offender Court Assessment
97 – Child Abuse Report (RGH)
19 – IDC – Letter Outreach (RGH)
(AS, CYS, MHC)
97 – Sexual Assault Report (Saskatoon)

20 – FRP WCB (WRC) 90 – Notes (FMU) 100 – Administrative (RGH) 21 – FRP SGI Treatment (WRC) 91 – Letters (FMU) 101 – Mortality Review (PH & RGH)

- 4. Enter the *Site Specific* Medical Record Number (**MRN**) patient (chart) identifier, followed by the # key. (*If Health Services Number [HSN] is all that is available, press # to move on*).
- 5. After the tone, begin dictation. Every time you dictate, please state:
  - 5.1 This is (your first and last name),
    - Note for Residents/Clerks in addition to your own name, state the first and last name of your attending physician, and his/her specialty. Always <u>spell</u> complicated names.
  - 5.2 Dictating a (work type),
  - 5.3 For (patient **first** and **last** name please <u>spell</u> names),
    - For mental health dictations you must <u>spell</u> the patient's name, date of birth and Health Services number, as these need to be manually entered.
  - 5.4 Date of birth,
  - 5.5 MRN (or HSN if MRN is unknown),
  - 5.6 Seen on (date of care event),
  - 5.7 Copies to (first name, last name, specialty of each recipient please spell names).
    - Family **physicians** listed on the registration system will automatically receive a copy.
- 6. To pause and restart current dictation, press 2.
- 7. Press 8 to end current job/begin new job, or press 5 to end dictation session and disconnect.

### Other Keypad functions to use while dictating:

1 – Play 44 – Go to End of Job 77 – Go to Beginning of Job 2 – Start or Record/Pause/Restart 5 – End and Disconnect 8 – End of Current Job/Begin New Job

3 – Rewind and Play Back 6 – Stat\* (will act as a pause)
4 – Fast Forward 7 – Rewind ## – Play Dictation Job Number

\*Target turnaround time for stat dictations is 2 hours within business hours (8 am – 4:30 pm Monday – Friday)

If you are experiencing difficulties, or require assistance with dictation, please contact **eHealth Saskatchewan Service Desk** at **1-888-316-7446** or email at <a href="mailto:servicedesk@ehealthsask.ca">servicedesk@ehealthsask.ca</a>.







# Saskatchewan Recommended Dictation Practices

- Never allow another person to dictate a single word with your User ID Number, as the system learns from your voice individually.
- Residents and Clerks will be assigned their own unique User ID Number which must be used when doing dictation for the attending physician. Residents and clerks must dictate and spell out the attending physician's first and last name and specialty. Copies of reports will be distributed to the attending physician (or clinician dictated for).
- Dictate with patient, or immediately after the care event whenever possible. Using the Fluency Mobile app on your smartphone makes this easier and secure. To get set up with the Fluency Mobile app, please contact the eHealth service desk, 1-888-316-7446.
- Be aware of additional noises around you rustling papers and other noises make it hard for the transcriptionist to hear.
- Do not use a speakerphone to dictate, as this picks up excess background noise, which impacts your voice recognition profile. This includes handsfree dictation while driving.
- Speak clearly, at a regular pace articulate properly without over enunciating or speaking too slowly.
- Spell the name of the patient you are dictating on.
- If copies are required, (or you specify other clinicians in the body of the report) dictate and spell out (if spelling known) the first and last names of the clinician(s) and specialty.
- Include the exact and only needed information.
- Exaggerate or spell out words that can be misunderstood: "Abduction" vs. "adduction" and "hyper-" vs. "hypo-".
- When dictating on a phone, press 2 to pause and restart. If using an application that requires a microphone, release the RECORD button on the microphone when pausing.
- If using an application that requires a microphone, hold the microphone approximately 4 to 6 inches from your mouth and off to the side. Remember to state punctuation.
- Avoid using slang, acronyms, and/or coined terms. A List of Error-Prone Abbreviations, Symbols, and Dose Designations, as determined by Institute for Safe Medication Practices (ISMP) is included beginning on page 19. *These should never be used*.



MRN: 35423	
Name: PATIENT, TEST Aation \	
DOB: 30-APR-1965 anhic inform	
HSN: 000 demograph this spurs	
Name: PATIENT, TEST A  DOB: 30-APR-1965  HSN: 0000  Wa patient demographic information  Wa patient demographic information  Wa patient demographic information  Work Type	
Regl	
Adm) Jate: 20-FEB-2017	

# **History and Physical**

# Required Headings

**DATE SEEN:** 

**REASON FOR ADMISSION:** 

PRESENTING COMPLAINT:

**HISTORY OF PRESENTING COMPLAINT:** 

**ALLERGIES:** 

**CURRENT MEDICATIONS:** 

**PAST HISTORY:** 

**FAMILY/SOCIAL HISTORY:** 

PHYSICAL EXAMINATION:

**CLINICAL SUMMARY/IMPRESSION:** 

PLAN:

Testing Doctor, MD

TD/

DD: 03/18/2016 12:09:25

DT:

Job #: 16031801/25337980

- 1. Use this work type for <u>all inpatient</u> admissions, including for Mental Health.
- 2. First sentence should be "This is (your first and last name) dictating a **History and Physical** on *patient* (first and last name please spell out), *date of birth*, and *MRN*, seen on *date of service*".
- 3. Report will be automatically copied to:
  - a. Patient chart;
  - b. Dictator or clinician dictated for; and
  - c. Family physician (if listed at registration).
- 4. Clearly state the **first** and **last** name, location, and specialty of any additional copy recipients.



MRN: 109237
Name: PATIENT, TEST A

DOB: 22-Jun-19-20
HSN: 000
HSN: 000
HSN: 000
W patient demographic information
W patient demographic information
W patient demographic information
W will appear in this space
W patient demographic information
Work Type
Rel
Adn on Date: 20-Feb-2017

# Consult

# Required Headings

**DATE SEEN:** 

**REFERRING PROVIDER:** 

**REASON FOR CONSULT:** 

**PLAN:** 

Testing Doctor, MD

TD/SM

DD: 03/18/2016 12:09:31 DT: 03/18/2016 13:27:56 Job #: 16031802/25337982

- 1. Use this work type for <u>all</u> consults, as defined by Medical Services Branch (initial service by a specialist on request of another provider).
- 2. First sentence should be "This is (your first and last name) dictating a **Consult** on *patient* (first and last name please spell out), *date of birth*, and *MRN*, seen on *date of service*".
  - For consults provided via TeleHealth, choose the patient's facility (see page 3 for list of facilities), not the provider's.
- 3. Report will be automatically copied to:
  - a. Patient chart:
  - b. Dictator or clinician dictated for; and
  - c. Family physician (if listed at registration).
- 4. Clearly state the **first** and **last** name, location, and specialty of any additional copy recipients.
- 5. The body of the report should begin "Thank you for asking me to see (patient name) for (reason for consult [e.g. advice, accept patient care, share patient care]).



MRN: 109237

Name: PATIENT, TEST A

DOB: 22-JUN

Patient demographic information

Wa will appear in this space

We will appear in this space

Reg will appear in this space

Admission Date: 09-FEB-2017

# **Diagnostic Report**

# Required Headings

**DATE SEEN:** 

NAME OF TEST:

**REASON FOR TEST:** 

**RESULTS:** 

Testing Doctor, MD

TD/SM

DD: 03/18/2016 12:09:37 DT: 03/18/2016 13:28:31 Job #: 16031803/25337985

- Use this work type for any investigative or diagnostic report based on type and location of service provided to patient. Not to be used for Laboratory or Medical Imaging.
- 2. First sentence should be "This is (your first and last name) dictating a **Diagnostic Report** on *patient* (first and last name please spell out), *date of birth*, and *MRN*, seen on *date of service*".
- 3. Report will be automatically copied to:
  - a. Patient chart;
  - b. Dictator or clinician dictated for; and
  - c. Family physician (if listed at registration).
- 4. Clearly state the **first** and **last** name, location, and specialty of any additional copy recipients.



MRN: 109237

Name: PATIENT, TEST A

DOB: 22-JUN-1970

HSN: On a patient demographic information

Wa patient demographic information

Will appear in this space

Work Type

Regil

Admission Date: 09-FEB-2017

# Operative/Procedure Report

# Required Headings

**DATE OF PROCEDURE:** 

PROCEDURE PERFORMED BY:

PRE-PROCEDURE DIAGNOSIS:

**POST-PROCEDURE DIAGNOSIS:** 

PROCEDURE PERFORMED:

PROCEDURE DETAILS AND FINDINGS:

**POST-PROCEDURE PLAN:** 

Testing Doctor, MD

TD/SM

DD: 03/18/2016 12:09:43 DT: 03/18/2016 13:29:03 Job #: 16031804/25337993

- 1. Use this work type for:
  - a. Any invasive procedures
  - b. Procedure requiring support from nursing/anesthesia
  - c. Vaginal delivery performed in an operating room
  - d. Procedures performed in ambulatory care or other outpatient settings.
- 2. First sentence should be "This is (your first and last name) dictating an **Operative/Procedure Report** on *patient* (first and last name please spell out), *date of birth*, and *MRN*, seen on *date of service*".
- 3. Report will be automatically copied to:
  - a. Patient chart:
  - b. Dictator or clinician dictated for; and
  - c. Family physician (if listed at registration).
- 4. Clearly state the **first** and **last** name, location, and specialty of any additional copy recipients.





# **Inpatient Progress Note**

### **DATE SEEN:**

(Dictation goes here)

Testing Doctor, MD

TD/SM

DD: 03/18/2016 12:09:49 DT: 03/18/2016 13:29:26 Job #: 16031805/25337994

- 1. Use this work type for:
  - a. Documenting inpatient progress; or
  - b. Transfer of care within a facility (to another unit or care team).
- 2. First sentence should be "This is (your first and last name) dictating an **Inpatient Progress Note** on *patient* (first and last name please spell out), *date of birth*, and *MRN*, seen on *date of service*".
- 3. Report will be automatically copied to:
  - a. Patient chart;
  - b. Dictator or clinician dictated for; and
  - c. Family physician (if listed at registration).
- 4. Clearly state the **first** and **last** name, location, and specialty of any additional copy recipients.



MRN: 109237

Name: PATIENT, IF

DOB: 23

DOB: 23

Patient demographic information

will appear in this space

Will appear in this space

ation #: 1111

Admission Date: 09-FEB-2017 Discharge Date: 28-FEB-2017



Facility Name will appear in this space

# **Discharge Summary**

# Required Headings

**DATE ADMITTED:** 

DATE DISCHARGED OR TRANSFERRED:

MOST RESPONSIBLE DIAGNOSIS:

**COMORBIDITIES:** 

**COURSE IN HOSPITAL:** 

**COMPLICATIONS:** 

**DISCHARGE PLAN:** 

**MEDICATIONS AT DISCHARGE:** 

Testing Doctor, MD

TD/SM

DD: 03/18/2016 12:09:55 DT: 03/18/2016 13:30:13 Job #: 16031806/25337997

- 1. Use this work type when patient is:
  - a. Discharged home (including personal or long term care homes); or
  - b. Transferred to another facility (press "6" to designate dictation as STAT for urgent interfacility transfers).
- 2. First sentence should be "This is (your first and last name) dictating a **Discharge Summary** on *patient* (first and last name please spell out), *date of birth*, and *MRN*, seen on *date of service*".
- 3. Report will be automatically copied to:
  - a. Patient chart;
  - b. Dictator or clinician dictated for; and
  - c. Family physician (if listed at registration).
- 4. Clearly state the **first** and **last** name, location, and specialty of any additional copy recipients.





# **Outpatient Report**

# Required Headings

**DATE SEEN:** 

### TITLE OF CLINIC/REPORT:

(Dictation goes here)

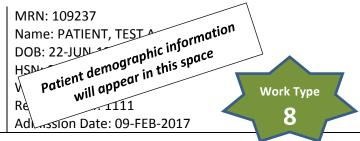
Testing Doctor, MD

TD/SM

DD: 03/18/2016 12:10:01 DT: 03/18/2016 13:30:56 Job #: 16031807/25337999

- 1. Use this work type for outpatient clinic visits, such as follow up visits. Do not use for a consult, or diagnostic or operative procedure.
- 2. First sentence should be "This is (your first and last name) dictating an **Outpatient Report** on *patient* (first and last name please spell out), *date of birth*, and *MRN*, seen on *date of service*".
- 3. Report will be automatically copied to:
  - a. Patient chart;
  - b. Dictator or clinician dictated for; and
  - c. Family physician (if listed at registration).
- 4. Clearly state the **first** and **last** name, location, and specialty of any additional copy recipients.





### Letter

Testing Doctor, MD Cardiology 28 Lancaster Place Regina SK S4S 2Z4 Phone: (555) 555-1212

Fax: (555) 555-1213

Return address is aligned to the right

May 25, 2016

Test Doctor, MD 1234 Riverside Ave, Suite 200 Riverside, CA 92507

RE: TEST-BIGG, TRANSCRIPTION (H) (306) 948-3323

Dear Dr. Doctor:

This is sample text to show format of letter. This is sample text to show format of letter.

Sincerely,

Testing Doctor, MD

This document has been dictated and may have been distributed before being read. Any corrections to this document must be made within thirty (30) days following the transcription date.

TD/SM

DD: 05/25/2016 16:05:49 DT: 05/25/2016 16:20:13 Job #: 673372/26118129

cc: Testing Doctor, MD

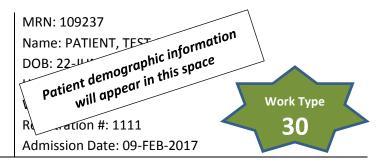
# **DICTATION TIPS:**

- 1. Use this work type for:
  - a. Referrals/requests for consults
  - b. Communication with outside agencies such as schools or insurers.

### DO NOT USE FOR CONSULTS.

- 2. First sentence should be "This is (your first and last name) dictating a **Letter** on *patient* (first and last name please spell out), *date of birth*, and *MRN*, seen on *date of service*".
- 3. Report will be automatically copied to:
  - a. Patient chart and addressee;
  - b. Dictator or clinician dictated for; and
  - c. Family physician (if listed at registration).
- 4. Clearly state the **first** and **last** name, location, and specialty of any additional copy recipients.
- 5. Required Headings for generic referral letter (request for consult):
  - History of presenting complaint
  - Pertinent other history
  - Allergies
  - Medications
  - Special considerations
  - Goals (e.g. opinion, take over care, shared care)





# **Assessment**

# Required Headings

**DATE SEEN:** 

TITLE OF REPORT:

PRESENTING COMPLAINT:

**HISTORY OF PRESENTING COMPLAINT:** 

**BACKGROUND/PERSONAL HISTORY:** 

**CURRENT MEDICATIONS:** 

**MENTAL STATE EXAM:** 

PRINCIPAL DIAGNOSIS:

**SECONDARY DIAGNOSIS:** 

MANAGEMENT OR TREATMENT PLAN:

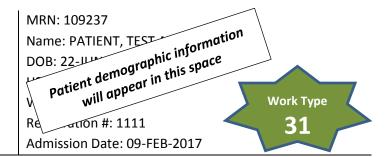
Test Doctor, MD

TD/SM

DD: 04/06/2016 00:20:57 DT: 04/06/2016 00:23:44 Job #: 16040511/25527919

- 1. Use this work type for mental health program intake.
- 2. First sentence should be "This is (your first and last name) dictating an **Assessment** on *patient* (first and last name please spell out), *date of birth*, *MRN*, and *Health Services Number*, seen on *date of service*".
- 3. Report will be automatically copied to:
  - a. Patient chart;
  - b. Dictator or clinician dictated for; and
  - c. Family physician (if listed at registration).
- 4. Clearly state the **first** and **last** name, location, and specialty of any additional copy recipients.





# **Progress Note**

### **DATE SEEN:**

(Dictation goes here)

Testing Doctor, MD

TD/SM

DD: 03/23/2016 15:25:32 DT: 03/23/2016 15:55:00 Job #: 375784/25392424

- 1. Use this work type for follow up mental health visits.
- 2. First sentence should be "This is (your first and last name) dictating a **Progress**Note on *patient* (first and last name please spell out), *date of birth, MRN*, and *Health Services Number*, seen on *date of service*".
- 3. Report will be automatically copied to:
  - a. Patient chart;
  - b. Dictator or clinician dictated for; and
  - c. Family physician (if listed at registration).
- 4. Clearly state the **first** and **last** name, location, and specialty of any additional copy recipients.





# **Advance Care Plan**

### **DATE SEEN:**

(Dictation goes here)

Testing Doctor, MD

TD/SM

DD: 03/18/2016 12:10:17 DT: 03/18/2016 13:31:56 Job #: 16031899/25338001

- 1. Use this work type for advance care plan.
- First sentence should be "This is (your first and last name) dictating an Advance Care Plan on patient (first and last name please spell out), date of birth, and MRN, seen on date of service".
- 3. Report will be automatically copied to:
  - a. Patient chart;
  - b. Dictator or clinician dictated for; and
  - c. Family physician (if listed at registration).
- 4. Clearly state the **first** and **last** name, location, and specialty of any additional copy recipients.







# **Dictation FAQs**

Where do I get help?

If you are experiencing difficulties or require assistance with dictation, please contact eHealth Saskatchewan Service Desk at 1-888-316-7446 or email <a href="mailto:servicedesk@ehealthsask.ca">servicedesk@ehealthsask.ca</a>.

2. How do I prioritize the dictation?

As you are dictating, or at the end of your dictation, use keypad number 6 to mark your dictation as a stat report. The target turnaround time for stat dictations is 2 hours within business hours (currently 8:00 am to 4:30 pm Monday to Friday).

3. What do I do if I forget to mark an urgent dictation as stat?

Call eHealth Saskatchewan Service Desk at 1-888-316-7446 and provide your name, the dictation job number, patient name, and approximate time of the dictation.

4. What if I have dictated something in error (e.g. wrong patient name), or need to add more information to a dictated document?

Minor corrections (e.g. grammar, punctuation, formatting) need not be made, unless patient care is impacted.

Any *changes* to the original **transcribed** document must be printed legibly (in dark coloured ink) on the report and faxed to Dictation and Transcription Services at 306-347-5914. The document will be marked "\*\*REVISED DOCUMENT\*\*" and redistributed as per the original.

Additional information must be dictated as an addendum through Dictation and Transcription Services. Call the dictation toll-free number and begin a new dictation, indicating that it is an addendum for a previously dictated document. Please include any available information that will help the transcriptionist find the original document (e.g. patient name, dictation job number and date/time of original dictation, etc.). Dictate the information you need to add to the patient's record. The addendum will be added to the original, marked "\*\*REVISED DOCUMENT\*\*" and redistributed as per the original.

5. What if I can't remember the headings in the work type?

There are examples of the templates and headings available in the Health Information Management area, and at all dictation stations, as well as in this manual (beginning on page 6).

6. Can other documents from a patient's record be attached to the transcribed report?

No. Transcriptionists working in the Dictation and Transcription Services pool are not able to access historical documents from patient records; please include in your dictation any relevant information that is not available elsewhere in the record or on the eViewer. You may contact the Health Information Management department in the applicable facility to help obtain the missing but required information.







### **Dictation FAQs (Continued)**

7. How do I ensure that other clinicians receive a copy of the dictated document?

If a family physician is listed in the patient's registration data, they will receive a copy automatically.

Copies are sent to other clinicians only when their first and last name and other applicable identifying information (e.g. location and/or specialty) is provided in the dictation (dictated and spelled out [if spelling known]). This is necessary to avoid distribution errors and delays in care.

8. Where does my dictation get transcribed?

Your report could be transcribed by any qualified medical transcriptionist anywhere in the province.

9. Do I need to sign my reports?

No. The Senior Medical Officers Committee (SMOC) passed a motion on April 22, 2016 supported by the College of Physicians and Surgeons of Saskatchewan that standardized use of electronic authentication and immediate distribution, with subsequent review by the physician and then making any needed amendments to reports.

The following disclaimer appears on all reports: This document has been dictated and may have been distributed before being read. Any corrections to this document must be made within thirty (30) days following the transcription date.

10. Where will the transcribed report from my dictation be delivered?

The transcribed report will always be distributed to you, unless you are a Resident or Clerk. Family physicians will also be copied if identified on the registration data, and a copy will be placed on the patient's health record at the local site of service. For some work types, there may be other additional distribution rules.

The report may be distributed by fax, printer, and/or into Sunrise Clinical Manager(SCM) (if in use at the patient's location). Distribution rule changes can be requested via the local health information area.

Reports dictated by Residents and Clerks will be distributed to the *clinician dictated for*.

11. Can I dictate ahead of time from an outside location?

Once the patient is registered in Admitting, the report can be dictated.

12. Can I go faster than the prompts when entering the numbers on the phone?

Yes, you do not need to wait to hear the next step if you know what it is.

13. Is the voice file stored electronically? If yes, for how long?

The voice record is encrypted and stored electronically for 90 days after the report has been distributed.

14. How do I obtain the dictation job ID number for my records?

The number will be given at the end of the dictation for each patient (when you press 5 or 8). You can also press ## at any time during the dictation to pause and obtain the number. To continue dictating, press 2 on the keypad.







# Institute for Safe Medication Practices (ISMP)'s List of Error-Prone Abbreviations, Symbols, and Dose Designations

The abbreviations, symbols, and dose designations found in this table have been reported to ISMP through the ISMP National Medication Errors Reporting Program (ISMP MERP) as being frequently misinterpreted and involved in harmful medication errors. They should **NEVER** be used when communicating medical information. This includes internal communications, telephone/verbal prescriptions, computer-generated labels, labels for drug storage bins, medication administration records, as well as pharmacy and prescriber computer order entry screens.

Abbreviations	Intended Meaning	Misinterpretation	Correction
μg	Microgram	Mistaken as "mg"	Use "mcg"
AD, AS, AU	Right ear, left ear, each ear	Mistaken as OD, OS, OU (right eye, left eye, each eye)	Use "right ear," "left ear," or "each ear"
OD, OS, OU	Right eye, left eye, each eye	Mistaken as AD, AS, AU (right ear, left ear, each ear)	Use "right eye," "left eye," or "each eye"
BT	Bedtime	Mistaken as "BID" (twice daily)	Use "bedtime"
cc	Cubic centimeters	Mistaken as "u" (units)	Use "mL"
D/C	Discharge or discontinue	Premature discontinuation of medications if D/C (intended to mean "discharge") has been misinterpreted as "discontinued" when followed by a list of discharge medications	Use "discharge" and "discontinue"
IJ	Injection	Mistaken as "IV" or "intrajugular"	Use "injection"
IN	Intranasal	Mistaken as "IM" or "IV"	Use "intranasal" or "NAS"
HS	Half-strength	Mistaken as bedtime	Use "half-strength" or "bedtime"
hs	At bedtime, hours of sleep	Mistaken as half-strength	Use "half-strength" or "bedtime"
$\mathbf{IU}^{**}$	International unit	Mistaken as IV (intravenous) or 10 (ten)	Use "units"
o.d. or OD	Once daily	Mistaken as "right eye" (OD-oculus dexter), leading to oral liquid medications administered in the eye	Use "daily"
Ol	Orange juice	Mistaken as OD or OS (right or left eye); drugs meant to be diluted in orange juice may be given in the eye	Use "orange juice"
Per os	By mouth, orally	The "os" can be mistaken as "left eye" (OS-oculus sinister)	Use "PO," "by mouth," or "orally"
q.d. or QD**	Every day	Mistaken as q.i.d., especially if the period after the "q" or the tail of the "q" is misunderstood as an "i"	Use "daily"
qhs	At bedtime	Mistaken as "qhr" or every hour	Use "at bedtime"
qn	Nightly	Mistaken as "qh" (every hour)	Use "nightly"
q.o.d. or QOD**	Every other day	Mistaken as "q.d." (daily) or "q.i.d. (four times daily) if the "o" is poorly written	Use "every other day"
q1d	Daily	Mistaken as q.i.d. (four times daily)	Use "daily"







Abbreviations	Intended Meaning	Misinterpretation	Correction
q6PM, etc.	Every evening at 6 PM	Mistaken as every 6 hours	Use "6 PM nightly" or "6 PM daily"
SC, SQ, sub q Subcutaneous		SC mistaken as SL (sublingual); SQ mistaken as "5 every;" the "q" in "sub q" has been mistaken as "every" (e.g., a heparin dose ordered "sub q 2 hours before surgery" misunderstood as every 2 hours before surgery)	Use "subcut" or "subcutaneously"
ss	Sliding scale (insulin) or ½ (apothecary)	Mistaken as "55"	Spell out "sliding scale;" use "one-half" or "½"
SSRI	Sliding scale regular insulin	Mistaken as selective-serotonin reuptake inhibitor	Spell out "sliding scale (insulin)"
SSI	Sliding scale insulin	Mistaken as Strong Solution of Iodine (Lugol's)	Spell out "sliding scale (insulin)"
i/d One daily		Mistaken as "tid"	Use "1 daily"
TIW or tiw	3 times a week	Mistaken as "3 times a day" or "twice in a week"	Use "3 times weekly"
U or u**	Unit	Mistaken as the number 0 or 4, causing a 10-fold overdose or greater (e.g., 4U seen as "40" or 4u seen as "44"); mistaken as "cc" so dose given in volume instead of units (e.g., 4u seen as 4cc)	Use "unit"
UD	As directed ("ut dictum")	Mistaken as unit dose (e.g., diltiazem 125 mg IVinfusion "UD" misinterpreted as meaning to give the entire infusion as a unit [bolus] dose)	Use "as directed"

Dose Designations and Other Information	Intended Meaning	Misinterpretation	Correction
Trailing zero after decimal point (e.g., 1.0 mg)**	1 mg	Mistaken as 10 mg if the decimal point is not seen	Do not use trailing zeros for doses expressed in whole numbers
No leading zero before a decimal dose (e.g., .5 mg)**	0.5 mg	Mistaken as 5 mg if the decimal point is not seen	Use zero before a decimal point when the dose is less than a whole unit
Drug name and dose run together (especially problematic for drug names that end in "L" such as Inderal40 mg; Tegretol300 mg)	Inderal 40 mg Tegretol 300 mg	Mistaken as Inderal 140 mg Mistaken as Tegretol 1300 mg	Place adequate space between the drug name, dose, and unit of measure
Numerical dose and unit of measure run together (e.g., 10mg, 100mL)	10 mg 100 mL	The "m" is sometimes mistaken as a zero or two zeros, risking a 10- to 100- fold overdose	Place adequate space between the dose and unit of measure
Abbreviations such as mg. or mL. with a period following the abbreviation	mg mL	The period is unnecessary and could be mistaken as the number 1 if written poorly	Use mg, mL, etc. without a terminal period
Large doses without properly placed commas (e.g., 100000 units; 1000000 units)	100,000 units 1,000,000 units	100000 has been mistaken as 10,000 or 1,000,000; 1000000 has been mistaken as 100,000	Use commas for dosing units at or above 1,000, or use words such as 100 "thousand" or 1 "million" to improve readability







Drug Name Abbreviations	Intended Meaning	Misinterpretation	Correction	
APAP	Acetaminophen	Not recognized as acetaminophen	Use complete drug name	
ARA A	vidarabine	Mistaken as cytarabine (ARA C)	Use complete drug name	
AZT	zidovudine (Retrovir)	Mistaken as azathioprine or aztreonam	Use complete drug name	
CPZ	Compazine (prochlorperazine)	Mistaken as chlorpromazine	Use complete drug name	
DPT	Demerol-Phenergan-Thorazine	Mistaken as diphtheria-pertussis-tetanus (vaccine)	Use complete drug name	
DTO	Diluted tincture of opium, or deodorized tincture of opium (Paregoric)	Mistaken as tincture of opium	Use complete drug name	
HCl	hydrochloric acid or hydrochloride	Mistaken as potassium chloride (The "H" is misinterpreted as "K")	Use complete drug name unless expressed as a salt of a drug	
нст	hydrocortisone	Mistaken as hydrochlorothiazide	Use complete drug name	
HCTZ	hydrochlorothiazide	Mistaken as hydrocortisone (seen as HCT250 mg)	Use complete drug name	
MgSO4**	magnesium sulfate	Mistaken as morphine sulfate	Use complete drug name	
MS, MSO4**	morphine sulfate	Mistaken as magnesium sulfate	Use complete drug name	
MTX	methotrexate	Mistaken as mitoxantrone	Use complete drug name	
NoAC	Novel/new oral anticoagulant	No anticoagulant	Use complete drug name	
PCA	procainamide	Mistaken as Patient Controlled Analgesia	Use complete drug name	
PTU	propylthiouracil	Mistaken as mercaptopurine	Use complete drug name	
Т3	Tylenol with codeine No. 3	Mistaken as liothyronine	Use complete drug name	
TAC	triamcinolone	Mistaken as tetracaine, Adrenalin, cocaine	Use complete drug name	
TNK	TNKase	Mistaken as "TPA"	Use complete drug name	
TPA or tPA	tissue plasminogen activator, Activase (alteplase)  Mistaken as TNKase (tenecteplase), or less often as another tissue plasminogen activator, Retavase (retaplase)  Use complete de activator, Retavase (retaplase)		Use complete drug name	
ZnSO4	zinc sulfate	Mistaken as morphine sulfate	Use complete drug name	

Stemmed Drug Names	Intended Meaning	Misinterpretation	Correction
"Nitro" drip	nitroglycerin infusion	Mistaken as sodium nitroprusside infusion	Use complete drug name
"Norflox"	norfloxacin	Mistaken as Norflex	Use complete drug name
"IV Vanc" intravenous vancomycin		Mistaken as Invanz	Use complete drug name

Symbols	Intended Meaning	Misinterpretation	Correction
3	Dram	Symbol for dram mistaken as "3"	Use the metric system
m)	Minim	Symbol for minim mistaken as "mL"	Use the metric system
x3d	For three days	Mistaken as "3 doses"	Use "for three days"







Symbols	Intended Meaning	Misinterpretation	Correction	
> and <	Greater than and less than	Mistaken as opposite of intended; mistakenly use incorrect symbol; "< 10" mistaken as "40"	Use "greater than" or "less than"	
/ (slash mark)	Separates two doses or indicates "per"	Mistaken as the number 1 (e.g., "25 units/10 units" misread as "25 units and 110" units)	Use "per" rather than a slash mark to separate doses	
@	At	Mistaken as "2"	Use "at"	
&	And	Mistaken as "2"	Use "and"	
+	Plus or and	Mistaken as "4"	Use "and"	
0	Hour	Mistaken as a zero (e.g., q2° seen as q 20)	Use "hr," "h," or "hour"	
Φ or ⊗	zero, null sign	Mistaken as numerals 4, 6, 8, and 9	Use 0 or zero, or describe intent using whole words	

<sup>\*\*</sup>These abbreviations are included on The Joint Commission's "minimum list" of dangerous abbreviations, acronyms, and symbols that must be included on an organization's "Do Not Use" list, effective January 1, 2004. Visit <a href="www.jointcommission.org">www.jointcommission.org</a> for more information about this Joint Commission requirement.

© ISMP 2015. Permission is granted to reproduce material with proper attribution for internal use within healthcare organizations. Other reproduction is prohibited without written permission from ISMP. Report actual and potential medication errors to the ISMP National Medication Errors Reporting Program (ISMP MERP) via the Web at www.ismp.org or by calling 1-800-FAIL-SAF(E).







# **Version Update Chart**

Version	Date changed	Page (s)	Description of Change
5.1	April 26, 2018	All	Clarification of instructions
5	April 16, 2018	All	Changes in formatting and instructions.
4	October 13, 2017	Dictation Instructions  4. Added site specific to Medical Record Number.  5.5 Added note that Residents and Clerks must dictate using their own User ID Number.  7. Added instruction to press 8 to end current job/begin new job, without disconnecting.	
		4	Dictation Instructions 5.5 Added note to spell out name of clinician to receive copies.
		5	Saskatchewan Recommended Dictation Practices  Added note to spell out name of clinician to receive copies, or referenced in report.
		18	Dictation FAQs  7. Added note to spell out name of clinician to receive copies.  10. Added information regarding various methods of distribution of reports.